

0

PRODUCT CATALOG

DESIGN & MANUFACTURING MADE IN GERMANY



We are commited to teamwork and support; we give our best to provide both to our clients day by day!"

Stefan Schock • Managing Director Slee – Solutions for pathology

Providing the best histopathology solutions is our passion, our know-how and our craft.

We stand for top technology, high quality standards and consistent customer support. From the invention of the world's first cryostat back in the year 1954 by our company founder Kenneth Slee until today, we focus on improving the microscopic sample preparation process. The everyday needs of our global users are top priority to us.

Our headquarter with design center and product manufacturing is located in the Rhine-Main area for decades. A location in the center of Germany with highest expertise in science, research and high-tech manufacturing to get benefited from the German tradition in top quality and high-precision products. Our company culture stands out for the sense of responsibility towards our clients, employees, suppliers and business partners. As a globally oriented company we love to fuse our expertise in the field with the various perspectives of our global customers, thus being one of the most reliable partners in histopathology labs, in more than 100 countries worldwide.

Stefan Schock Managing Director



Slee Product Catalog



Tissue processors	6
MTP · Carousel tissue processor	8
MTM / · Vacuum tissue processor	10
Embedding centers	14
MPS PI · Compact paraffin embedding center	16
MPS P II · Modular paraffin embedding center	18
MPS P · Dispensing module	20
MPS W · Pre-warming module	22
MPS C / CX · Cooling module	24
Microtomes	26
CUT 4062 · Manual precision microtome	30
CUT 5062 Semi-automatic	
precision microtome	34
CUT 6062 · Fully-automatic	
precision microtome	38
Aquatec · Transfer system for microtomes	
of CUT series	44
Accessories	46
Cuttec S · Manual sliding microtome	50
Cryostats	52
MEV / MEV + · Routine cryostats	54
MNT · High-end cryostat	57
Accessories	59
Water baths & slide warmers	62
Slidetec Water / Heat	64
Slidetec Heat	64
Slidetec Water	65
Slidetec Water S	65

Staining systems	66
MSM · Carousel slide stainer	68
Cromatec I / II · Flexible staining system	
with highest throughput	70
MAS · Multi protocol stainer	78
Coverslippers	82
MCS I · Coverslipper (to be combined with MAS)	84
MCS II · Coverslipper (stand-alone)	86
Centrifuges	88
CS / · Cytocentrifuge	90
Accessories	94
Printers	98
Printtec S · Slide printer	102
Printtec C · Single cassette printer	106
Autoloader · for batch printing	
and color variations	110
Ergonomic workplaces	114
Ergosit · Laboratory chair	116
Ergotec · Worktable	118
Consumables	122
Disposable blades · plasma coated /	
PTFE coated	123
Paraffin for tissue embedding	
Paratec Premium	124
Slides / coverslips	125
Service	126

Some of the images in this catalog may show special equipment and / or accessories that are subject to a charge. The image may differ slightly in appearance from the product.

Tissue processors

Slee tissue processors stand for gentle and safe specimen processing. The tissue processors from Slee are optimally adapted to the needs of a wide variety of laboratories.





MTP

Carousel tissue processor

ΜΤΜ

Vacuum tissue processor

MTP Carousel tissue processor

The **MTP** carousel tissue processor guarantees gentle and highly reliable specimen processing in connection with state of the art control features. The specimen throughput can be doubled to 240 cassettes per run with a second transport basket. For faster and substantially improved processing of tissues, the device can optionally be equipped with vacuum units for all paraffin beakers. An integrated battery ensures highest process safety even in environments with frequent power failures.



MTP

Highlights

- Easy loading and full process control
 by rotating table principle
- Integrated uninterruptible power supply
- Up to 240 cassettes per run (optional)
- System status monitor
- Password protection
- Intuitive control panel
 - Delayed start function

Standard components

Specifications

Reagent beakers capacity	plastic [POM], white 2,000 ml
Heated paraffin beakers capacity	aluminum, anodized, double walled 2,000 ml
Transport basket capacity	stainless steel up to 120 standard cassettes
Programming	20 programs, freely programmable
Electrical parameters	100 - 230 V, 50/60 Hz
Dimensions (W x D x H)	850 x 850 x 750 mm
Weight w/o accessories	80 kg

Options	Item No.
Fume hood for MTP / MSM (perspex)	11000220
Vacuum unit (paraffin) for 2 paraffin beakers	11000223
Vacuum unit (paraffin) for 3 paraffin be- akers (only in combination with 11000221)	11000224
Vacuum unit (reagent & paraffin) for 2 paraffin beakers	11000225
Vacuum unit (reagent & paraffin) for 3 paraffin beakers (only in combina- tion with 11000221)	11000226
All reagent beakers (aluminum)	11000222
All reagent beakers (glass)	11000227
Remote alarm module (GSM)	11000271
TWIN basket for MTP	11000221
Exhaust fan system incl. carbon filter	11000211

Optional accessories	Item No.
Reagent beaker	
(aluminum, 1 pcs.)	11000229
Reagent beaker	
(plastic [POM], white, 1 pcs.)	11000251
Heated paraffin beaker (aluminum)	11000252
Transport basket (stainless steel)	
incl. holder and lid	11000253
Carbon filter (spare)	11000254
Organizer cartridge (stainless steel, 1 pcs.)	
for 65 cassettes	11000255

MTM | / || Vacuum tissue processor

The Slee vacuum tissue processors **MTM I** and **MTM II** combine state of the art technology with comfortable handling and design. The tissue processor **MTM II** also offers a cost-efficient and user-friendly alternative for the fast biopsy processing.

With the innovative EHE element (enhanced heat exchanger), the MTM II is the fastest and gentlest tissue processor without using often harmful microwaves.

The system can be operated with traditional reagents or with most of the xylene and ethyl alcohol substitutes available on the market.

A user-friendly reagent management system and an optimized cleaning cycle routine are the basis for higher cost efficiency and higher turn-over. Simplify the daily laboratory routine. Process safety is guaranteed with an intelligent remote alarm system that communicates via mobile or internet.

Two functionalities - one device

Short processing time	High sample turnover	
45 minutes / run biopsies	300 samples / run routine	

Highlights Safe tissue processing with prewarmed reagents Fully automatic reagent management system Automatic cleaning cycles Intuitive control via 15"-TFT-display Active carbon filter supported ventilation Remote alarm system (GSM, optional)

MTM I 230 V, 50/60 Hz	
Vacuum tissue processor	11000500
MTM II 230 V, 50/60 Hz	
Fast vacuum tissue processor	11000600
MTM I 115 V, 60 Hz	
Vacuum tissue processor	11000501
MTM II 115 V, 60 Hz	
Fast vacuum tissue processor	11000601





Intuitive control via 15"-TFT-display

Standard components	ΜΤΜΙ	MTM II
EHE element		
for preheated reagents		~
15"-TFT-display		
with touchscreen	~	~
2 cassette baskets		
(stainless steel, 150 cassettes each)	~	✓
Reagent beaker (10 pcs.)	~	~
Paraffin beaker (4 + 1 pcs.)	~	~
Cleaning solution beaker (2 pcs.)		
	•	•
Mains cable	~	~
Manual	~	~

Specifications	ΜΤΜΙ	МТМ ІІ
Sample processing chamber capacity	300 standa	ard cassettes
Sample processing chamber temperature	up to 65 °C	
Reagent beaker	10 (2.5 l each)	
Paraffin beaker (quantity and capacity)	4+1(2.5 e	ach)
Electrical parameters	1,000 W	1,500 W
	115 or 230 V, 50/60 Hz	
Dimensions (W x D x H) w/o monitor with monitor	720 x 700 x 1,080 mm 720 x 700 x 1,400 mm	
Weight (w/o accessories)	120 kg	135 kg

Optional accessories MTM I + II Item No.

Cassette basket	39600061
Holder for cassette basket	39600062
	70/00070
Reagent beaker (2 necks)	39600030
Refill pack active carbon	39600268
Uninterruptible power supply	
(UPS) 230 V · 1,500 VA · 1,200 W (MTM I)	11000510
Uninterruptible power supply	
(UPS) 230 V · 2,200 VA · 1,760 W (MTM II)	11000504
Remote alarm system (GSM)	11000270

Embedding centers

Slee offers two ergonomic embedding centers for an optimized workflow in smaller and routine laboratories. **MPS P I** is a compact paraffin embedding center for low to medium throughput, **MPS P II** is a modular system for high-throughput routine applications.





MPS P I

Compact paraffin embedding center

MPS P II

Modular paraffin embedding center for high throughput

MPS P | Compact paraffin embedding center

The space saving **MPS P I** is a complete paraffin dispensing unit including a 3.8 liters paraffin container, a heated working area and a cooling spot. The ergonomically elevated heated working area is illuminated by an adjustable LED light and allows comfortable processing of specimens. All functions of the device are controlled by an intuitive control panel including programmable working hours. Two heated trays provide a pre-warming capacity of 120 cassettes and 250 embedding molds.

Highlights

- Manual lever and foot switch for paraffin dispensing
- Spacious cooling spot
- Integrated magnifier, adjustable
- Armrest for optimized work ergonomics
- Spacious and heated paraffin collection tray
- 3.8 liters paraffin container
- Programmable operating times
- Easily adjustable forceps holders, magnetic
- LED illumination, adjustable
- Intuitive control panel
- Integrated heated wax trimmer
 - Efficiently removes excess paraffin from any embedding tissue cassette
 - Paraffin is easily melted away and drains into the removable tray below
 - Physical damages (e.g. due to conventional trimming tools such as knife or razor) are consequently avoided
 - Large scale design of the trimmer area enables simultaneous paraffin trimming of multiple blocks
- Two pre-warmed areas for up to 120 cassettes and 250 embedding molds
- Large variety of electrically heated forceps (optional)

MPS P I 230 V, 50/60 Hz	10190000
MPS P I 115 V, 60 Hz	10192000

Standard components

Specifications

Pre-warming and dispensing module	Temperature range	up to 80 °C programmable
Foot switch for paraffin dispenser	Cooling spot	50 x 50 mm
Magnifier, adjustable	Paraffin container	
Paraffin collection tray	(capacity)	3.8
Forceps holder	Pre-warmed area for cassettes (W x D x H) removable tray	up to 120 cassettes 125 x 205 x 40 mm
Forceps (1 x blunt, 1 x pointed)		
Cleaning spatula, black	Pre-warmed area for base molds (W x D x H) removable tray	up to 250 molds 125 x 205 x 40 mm
Base molds 7 x 7 x 7 mm (stainless steel, 12 pcs.)	Electrical parameters	115 V, 60 Hz 230 V, 50/60 Hz
Base molds 24 x 24 x 7 mm (stainless steel, 12 pcs.)	Dimensions ($W \times D \times H$)	450 x 570 x 295 mm
Mains cable	Working area $(W \times D)$	450 x 240 mm
Manual	Weight w/o accessories	22 kg



Flexibel

Forceps can be freely placed in the holders with a capacity of three forceps each. Electrical forceps can be connected optionally.

Everything within reach



Two heated trays, for either 120 standard cassettes and 250 embedding molds are easily accessible in the rear of the working area.

MPS P || Modular paraffin embedding center

The modular paraffin embedding center **MPS P II** features ease of operation, spacious working area, large paraffin container capacity. All modules operate at the same working height and can be arranged accordingly to laboratory requirements. The flexible 3-module system consists of a dispensing element **MPS P**, a prewarming module **MPS W** and a cooling plate **MPS C** or **MPS CX**.

Highlights

- Manual lever and foot switch for paraffin dispensing
- Spacious cooling spot
- Magnifier, adjustable
- Arm rest for optimized working ergonomics
- Spacious and heated paraffin collection tray
- Paraffin container, volume 5.5 liters
- Programmable operating times
- Magnetic forceps holders, easily adjustable
- LED-illumination, adjustable
- Intuitive control panel
- Integrated heated wax trimmer:
 - Efficiently removes excess paraffin from
 any embedding tissue cassette
 - Paraffin is easily melted away and drains into the removable tray below
 - Physical damages (e.g. due to conventional trimming tools such as knife or razor) are consequently avoided
 - Large scale design of the trimmer area enables simultaneous paraffin trimming of multiple blocks
- Large variety of electrically heated forceps (optional)



MPS P II 230 V, 50/60 Hz	10185000
MPS P II 115 V, 60 Hz	10187000



Standard components

Dispensing module MPS PPre-warming module MPS WCooling module MPS C for 120 cassettesFoot switch for paraffin dispenserMagnifier, adjustableParaffin collection trayForceps holderForceps (1 x blunt, 1 x pointed)Cleaning spatula, blackBase molds 7 x 7 x 7 mm (stainless steel, 12 pcs.)Base molds 24 x 24 x 7 mm (stainless steel, 12 pcs.)

Mains cable

Manual

MPS *P* **Dispensing module**



MPS P 230 V, 50/60 Hz	10170000
MPS P 115 V, 60 Hz	10172000

Specifications

Item No.

Electrically heated forceps 0.5 - 4 mm (straight, curved or angled)	on demand
Base molds (stainless steel, 12 pcs.) 7 x 7 x 7 mm	30030050
Base molds (stainless steel, 12 pcs.) 30 x 24 x 7 mm	30030051
Base molds (stainless steel, 12 pcs.) 15 x 15 x 7 mm	30030052
Base molds (stainless steel, 12 pcs.) 24 x 24 x 7 mm	30030053
Base molds (stainless steel, 12 pcs.) 37 x 24 x 7 mm	30030054
Base molds (stainless steel) Further sizes	on demand

Optional accessories

Temperature range	up to 80 °C (paraffin container) up to 80 °C (working area) down to -5 °C (cooling spot)
Paraffin capacity	5.5
Cooling spot	50 x 50 mm
Forceps holders	2 x 4 adjustable (magnetic)
Illumination	3 LED spots, fixed 3 LED spots, adjustable
Magnifier	included, adjustable
Paraffin flow	activation manually or via foot switch, adjustable flow rate
Control	programming of temperature, working day, working time, time and date
Electrical parameters	115 V, 60 Hz 230 V, 50/60 Hz
Dimensions (W x D x H)	450 x 600 x 290 mm
Working area ($W \times D$)	450 x 240 mm
Weight	18 kg

High throughput



Large working area with integrated cooling spot. The working area has a special drainage system and guides spare paraffin into the extractable collection tray. The surface remains clean. This makes working and cleaning much easier. Perfect workflow



The large-volume 5.5 l paraffin container allows a constant workflow. With perfectly adjusted light and easy to regulate flow, you will achieve excellent work results.

MPS W Pre-warming module



MPS W

MPS W 230 V, 50/60 Hz	10180000
MPS W 115 V, 60 Hz	10182000



Pre-warming for molds

To have enough molds ready, the MPS W has a mold warmer for up to 500 molds. Temperature freely selectable up to 80 $^\circ\mathrm{C}.$



Pre-warming for cassettes

Take common baskets (like from the MTM tissue processor) and place them directly into the cassette area. The MPS W has a retractable lid for easy filling and operation.



Easy to clean

The cassette tray can be taken out for cleaning. So, disposal of paraffin is easy.

Specifications

Heated cassette area (W x D x H) removable tray	up to 320 cassettes 255 x 265 x 55 mm
Heated mold area (W x D x H)	up to 500 molds 260 x 220 x 70 mm
Temperature range	up to 80 °C (working areas)
Control	programming of temperature, working day, working time, time and date
Electrical parameters	115 V, 60 Hz 230 V, 50/60 Hz
Dimensions (W x D x H)	300 x 600 x 290 mm
Weight w/o accessories	15 kg

MPS C / CX Cooling module



MPS C



Item No.

MPS C 230 V, 50 Hz	10175000	MPS CX 230 V, 50 Hz	10175020
MPS C 115 V, 60 Hz	10177000	MPS CX 115 V, 60 Hz	10177020

Specifications MPS C

Specifications MPS CX

Temperature range	down to -15 °C	Temperature range	down to -15 °C
Cassette capacity	up to 80 cassettes	Cassette capacity	up to 120 cassettes
Control	programming of tempera- ture, working day, working time, time and date	Control	programming of tempera- ture, working day, working time, time and date
Dimensions (W x D x H)	400 x 600 x 290 mm	Dimensions ($W \times D \times H$)	600 x 600 x 290 mm
Cooling area ($W \times D$)	370 x 270 mm	Cooling area ($W \times D$)	570 x 270 mm
Electrical parameters	115 V, 60 Hz 230 V, 50 Hz	Electrical parameters	115 V, 60 Hz 230 V, 50 Hz
Weight	26 kg	Weight	35 kg

Item No.	O
	Tra
10175100	for

Optional accessories

Independent

Item No.

Transparent hood for cooling area MPS CX on demand

Avoid ice

If you work in environments with high humidity ice formation on the cooling plate can occur. To avoid this, a transparent hood with sliding lid is optionally available.



With independent controls, the MPS C or CX can be placed according to individual lab requirements.



Microtomes

The high-precision, modularly assembled rotary microtomes range from a manual unit, type **CUT 4062**, to the semi-automatic type **CUT 5062** and to the fully automatic type **CUT 6062**. The range is completed by the manual sliding microtome type **Cuttec S**.

All microtomes are equipped with highprecision guideways with cage roller bearings and micrometer feed mechanism to ensure highest stability and precision. A huge variety of accessories offers the possibility and flexibility to customize your equipment and allows the use for any type of material or specimen in medical research, routine diagnostics or industrial applications.

Overview Rotary microtomes



CUT 4062

CUT

CUT 5062



CUT 6062

CUT 4062

Manual precision microtome

Disposable blade holder (alternatively: standard knife holder)

Mechanical trimming function in 4 steps, 10; 20; 30; 40 μm

Manual feed with ergonomically located coarse feed wheel

Specimen orientation

Acoustic signal at end positions

Automatic specimen retraction

Options

Section counter, standard specimen clamp (up to 50 x 50 mm), foil clamp, prism set

Specifications

Cutting thickness 0.5 - $60\ \mu m$

Horizontal advance 28 mm

Vertical stroke 60 mm

Specimen orientation x/y axis 8° z axis 360°

560 x 550 x 325 mm (W \times D \times H)

33 kg

CUT 5062

Semi-automatic precision microtome

Disposable blade holder (alternatively: standard knife holder)

Motorized trimming function, 0.5 - 750 µm

Specimen orientation

2 specimen feed memory positions via button

Automatic motorized specimen retraction

Options

Section counter, standard specimen clamp (up to 50 x 50 mm), foil clamp, prism set

Specifications

Cutting thickness 0.5 - $100\ \mu m$

Horizontal advance 28 mm

Vertical stroke 72 mm

Specimen orientation x/y axis 8° z axis 360°

520 x 600 x 325 mm (W \times D \times H)

33 kg

CUT 6062

Fully-automatic precision microtome

Disposable blade holder (alternatively: standard knife holder)

Motorized trimming function, 0.5 - 750 μm

Motorized sectioning (section window / variably adjustable cutting speeds)

Specimen orientation

2 specimen feed memory positions via button

Automatic motorized specimen retraction

Options

Section counter, standard specimen clamp (up to 50 x 50 mm), foil clamp, prism set

Specifications

Cutting thickness 0.5 - 100 µm

Horizontal advance 28 mm

Vertical stroke 72 mm

Cutting speed variable up to 450 mm/s

Specimen orientation x/y axis 8° z axis 360°

520 x 600 x 325 mm (W \times D \times H)

34 kg

CUT 4062 Manual precision microtome

The Slee precision microtome **CUT 4062** is designed for all applications in routine, research or industry. Years of experience and customer input have contributed to create one of the best manual microtomes available. The **CUT 4062** combines highest precision with user friendliness as well as best comfort. Like all Slee microtomes, the **CUT 4062** comes with a complete set of standard components which can be individually adapted to customer's needs, ready to be used out of the box.



Highlights

- Ergonomic design
- Spacious, integrated section waste tray
- Wide range of accessories
- Hand wheel lock in any position
- Blade holder levers changeable (for left-handed users)
- Specimen retraction with upstroke
- Section counter (optional)
- Second hand wheel brake (optional)
- Coarse feed wheel reversible direction
 (on demand)

CUT 4062

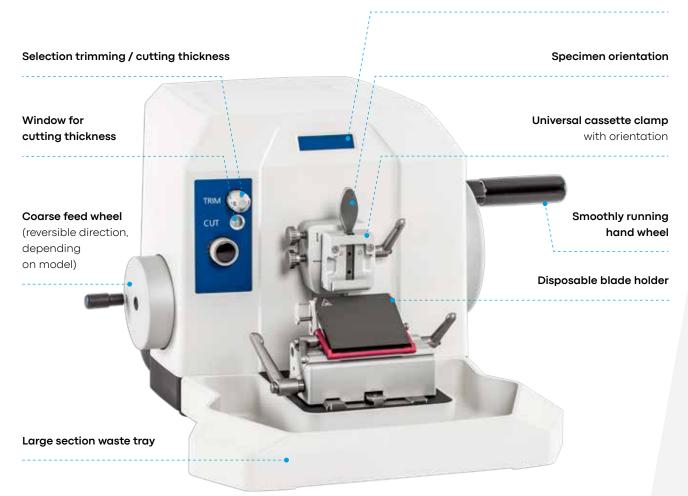
10065000

Standard components

Specifications

Specimen orientation	Section thickness range	0.5 - 60 µm
Universal cassette clamp, orientable		0.5 - 2 µm in 0.5-µm-steps
(alternatively: standard specimen clamp, orientable)	Section thickness	2 - 10 µm in 1-µm-steps
	settings	10 - 60 µm in 2-µm-steps
Disposable blade holder		
(alternatively: standard knife holder)		10 µm, 20 µm, 30 µm,
	Trim thickness settings	40 µm
Section waste tray		
	Horizontal advance	28 mm
Disposable blades, low profile		
(1 box, 50 pcs.)	Vertical stroke	60 mm
Dust cover	Specimen retraction	automatic
Mains cable	Specimen orientation	±8°
Manual	Dimensions ($W \times D \times H$)	560 x 550 x 325 mm
	Weight	33 kg

Digital section counter (optional)



Optional accessories	Item No.
Aquatec system	10090056
MTR bench top quick freezing unit	10110000
Magnifier with illumination (dimmable)	10090060
TC65 disposable blade holder (for tungsten carbide blades)	10090041
Tungsten carbide blade (1 pcs.)	28406000
Disposable blades (cf. consumables)	
Glass knife holder (for triangle glass knives)	10090014
Segment arc incl. universal sample holder	
(for glass knife holder application)	10090015

Optional accessories	Item No.
Super Mega cassette clamp, orientable	10090027
Super Mega cassette clamp, fixed	10090021
Standard specimen clamp, orientable	10090006
Standard specimen clamp, fixed	10090007
Foil clamp (use in standard specimen clamp)	10090025
Standard knife holder	10090008
Knife holder basis unit	10090011
Prism (set)	10090017
Round specimen holders (different diameters)	on demand
Section counter	10090020
More on request	



Easy to use

Trim and cutting thickness are easily adjustable via the centrally located controls. Through the viewing window the set cutting thickness can be seen at any time.



Section counter

Optional digital section counter at eye level.

CUT 5062 Semi-automatic precision microtome

The Slee semi-automatic precision microtome **CUT 5062** is designed for all applications in routine, research or industry. Years of experience and customer input have contributed to create one of the best semi-automatic microtomes available. The **CUT 5062** combines highest precision with user friendliness as well as best comfort. Like all Slee microtomes, the **CUT 5062** comes with a complete set of standard components which can be individually adapted to customer's needs, ready to be used out of the box.



Highlights

- Ergonomic design
- Spacious, integrated section waste tray
- Wide range of accessories
- Intuitive control panel
- Hand wheel lock in any position
- Blade holder levers changeable
 (for left-handed users)
- 2 operation modes (standard and rocking mode)
- Motorized trimming up to 750 μm, programmable

- Motorized advance / return of specimen (2 speeds)
- Display of section counter, section sum and remaining travel
- Tip function for precise specimen approach
- 2 specimen feed memory positions
- Variable retraction
- External control panel (optional)
- Second hand wheel brake (optional)

CUT 5062 100 - 240 V, 50/60 Hz 10070001

Standard components

Specifications

Specimen orientation	Section thickness	
	range	0.5 - 100 µm
Universal cassette clamp, orientable		
(alternatively: standard specimen clamp, orientable)		0.5 - 2 µm in 0.5-µm-steps
		2 - 20 µm in 1-µm-steps
Disposable blade holder	Section thickness	20 - 50 µm in 2-µm-steps
(alternatively: standard knife holder)	settings	50 - 100 µm in 5-µm-steps
Section waste tray		0.5 - 750 µm
		0.5 - 2 µm in 0.5-µm-steps
Disposable blades, low profile (1 box, 50 pcs.)		2 - 20 µm in 1-µm-steps
		20 - 50 µm in 2-µm-steps
Dust cover		50 - 150 µm in 5-µm-steps
	Trim thickness settings	150 - 750 µm in 10-µm-steps
Mains cable		
	Horizontal advance	28 mm
Manual		
	Feed speed SLOW	75 / 150 / 300 / 600 µm/s
	Feed speed	normal 3,000 µm/s
	Vertical stroke	72 mm
	Specimen retraction	0 - 200 µm, selectable
	Specimen orientation	± 8°
	Electrical parameters	100 - 240 V, 50/60 Hz

Weight

Dimensions (W x D x H) 520 x 600 x 325 mm

33 kg

Display



Item No.
10090056
10110000
10090060
10090050
10090041
28406000
10090014
10090015

Optional accessories	Item No.
Super Mega cassette clamp, orientable	10090027
Super Mega cassette clamp, fixed	10090021
Standard specimen clamp, orientable	10090006
Standard specimen clamp, fixed	10090007
Foil clamp (use in standard specimen clamp)	10090025
Standard knife holder	10090008
Knife holder basis unit	10090011
Prism (set)	10090017
Round specimen holders (different diameters)	on demand
More on request	



Intuitive use

Having a variety of features sometimes ends up in difficult usage, but not with the CUT 5062: The device can be easily controlled via the intuitive control panel.



All in sight

All settings can be easily seen and monitored in the LCD display being in height of the eyes of the user at the front side of the CUT 5062.

CUT 6062 Fully-automatic precision microtome

The Slee fully-automatic precision microtome **CUT 6062** is designed for all applications in routine, research or industry. Years of experience and customer input have contributed to create one of the best fully-automatic microtomes available. The **CUT 6062** combines highest precision with user friendliness as well as best comfort. The motorized sectioning combined with innovative features and accessories make the **CUT 6062** unique. Like all Slee microtomes, the **CUT 6062** comes with a complete set of standard components which can be individually adapted to customer's needs, ready to be used out of the box.



Highlights

- Ergonomic design
- Spacious, integrated section waste tray
- Wide range of accessories
- Intuitive control panel
- Hand wheel lock in any position
- Blade holder levers changeable (for left-handed users)
- High efficient motorized sectioning (section window / variably adjustable cutting speeds)
- 7 different operation modes (motorized: continuous, program, single step, step, window | manual: standard and rocking mode)
- Motorized trimming up to 750 μm, programmable
- Motorized advance / return of specimen (2 speeds)
- Display of section counter, section sum and remaining travel
- Tip function for precise specimen approach
- 2 specimen feed memory positions
- Variable retraction
- External control panel (optional)
- Second hand wheel brake (optional)

Item No.

10080001

CUT 6062 100 - 240 V, 50/60 Hz

Standard components

Specifications

Specimen orientation	Section thickness range	0.5 - 100 µm
Universal cassette clamp, orientable (alternatively: standard specimen clamp, orientable) Disposable blade holder (alternatively: standard knife holder)	Section thickness settings	0.5 - 2 μm in 0.5-μm-steps 2 - 20 μm in 1-μm-steps 20 - 50 μm in 2-μm-steps 50 - 100 μm in 5-μm-steps
Section waste tray		0.5 - 750 µm
Disposable blades, low profile (1 box, 50 pcs.) Foot switch for motor drive		0.5 - 2 µm in 0.5-µm-steps 2 - 20 µm in 1-µm-steps 20 - 50 µm in 2-µm-steps 50 - 150 µm in 5-µm-steps
D	Trim thickness settings	150 - 750 µm in 10-µm-steps
Dust cover	Horizontal advance	28 mm
Mains cable	Feed speed SLOW	75 / 150 / 300 / 600 µm/s
Manual	Feed speed	normal 3,000 µm/s
	Vertical stroke	72 mm
	Cutting speed	up to 450 mm/s
	Specimen retraction	0 - 200 µm, selectable
	Specimen orientation	± 8°
	Electrical parameters	100 - 240 V, 50/60 Hz

Dimensions (W x D x H) 520 x 600 x 325 mm

Weight 34 kg

Display





Collapsible handle

The handle of the hand wheel of the CUT 6062 can be folded in to increase safety when the cutting motor is in operation.

Comfort



For enjoying highest comfort when using CUT 6062, the device is delivered with a foot switch as a standard accessory.

Optional accessories	Item No.
Aquatec system	10090056
MTR bench top quick freezing unit	10110000
Magnifier with illumination (dimmable)	10090060
External control panel CUT 6062	10090051
TC65 disposable blade holder (for tungsten carbide blades)	10090041
Tungsten carbide blade (1 pcs.)	28406000
Disposable blades (cf. consumables)	
Glass knife holder (for triangle glass knives)	10090014
Segment arc incl. universal sample holder (for glass knife holder application)	10090015

Optional accessories	Item No.
Super Mega cassette clamp, orientable	10090027
Super Mega cassette clamp, fixed	10090021
Standard specimen clamp, orientable	10090006
Standard specimen clamp, fixed	10090007
Foil clamp (use in standard specimen clamp)	10090025
Standard knife holder	10090008
Knife holder basis unit	10090011
Prism (set)	10090017
Round specimen holders (different diameters)	on demand
More on request	



Intuitive use

Having a variety of features sometimes ends up in difficult usage, but not with the CUT 6062: The device can be easily controlled via the intuitive control panel.



All in sight

All settings can be easily seen and monitored in the LCD display being in height of the eyes of the user at the front side of the CUT 6062.

Beyond standard application

The high precision microtomes of the **CUT** series are the basis for almost all applications where high-quality sectioning is requested. Together with add-on equipment such as the **MTR** bench top quick-freezing unit or the **Aquatec** system the **CUT** microtomes are ready for any kind of high performance cutting in the field of medical and industrial applications.



Precise orientation

The specimen orientation on the x and y axis enables fast alignment of the specimens in the desired position.



Flexible

Full flexibility due to the disposable blade holder or standard knife holder and the multiple clamps for any kind of specimen. The clamping levers and blade ejector are changeable (from left to right).



Easy to clean

The design of the CUT microtomes supports the simplest and easiest cleaning possible.





The large waste tray fits perfectly to the base plate of the microtome and collects the waste during sectioning. Disposal of cutting waste is easy and fast.



Perfect fit

The best microtome is nothing without the perfect blade. We offer premium quality high and low profile plasma blades as well as tungsten carbide blades and PTFE coated disposable blades.



Best sight

To make even small biopsy samples visible, CUT microtomes can be equipped with a magnifier with dimmable illumination (optional).



Safety

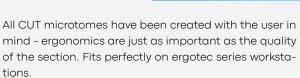
The easy to operate hand wheel can be locked in any position. This ensures user's safety as well as protection for the sample. The blade holder features a finger protection system for increased safety.





All tools needed for sectioning can be placed on the special area on top of the microtome housing. This allows fast and fatigue-free working.

Ergonomics



Aquatec Transfer system for microtomes of CUT series

The **Aquatec** system provides the solution to the daily challenges of cutting demanding paraffin sections. Already during the cutting process, the section is stretched due to the temperature-controlled laminar water film. The volume flow of the water film can be adjusted at any time according to the cutting requirements.

When the transfer bridge is open, the damp cutting waste is led straight into the waste container and condenses there by collapsing in on itself. This massively reduces the volume. Frequent emptying of the cutting waste container is no longer necessary. With the bridge closed, the selected section slides gently directly into the temperature-controlled water bath. In the illuminated water bath the section can be evaluated and selected. The high-quality sections can now be easily handled in the accustomed manner. All settings are carried out via the touch display on the front.

Highlights

aqui

SIFE

- Adjustable laminar water flow
 for perfect section stretching
- Significant reduction in the volume
 of section waste
- Easily removable waste tray
- Simplified cutting and simple creation of section ribbons
- Freely positionable unit for section illumination, dimmable
- Intuitive control via touchscreen
- Display with lock function to prevent unauthorized changes of device settings
- Integrated blade ejector
- Integrated power supply and electronic control

Item No.

Aquatec 100 - 240 V, 50/60 Hz 10090056



Setting up the device



Taking the sample

Specifications

up to 50 °C
750 ml
570 ml
0 - 500 ml/min

Specifications

Dimensions ($W \times D \times H$)	
w/o transfer bridge,	
knife holder	
basic device	
mounted on microtome	300 x 235 x 128 mm
basic device	
not mounted on microtome	300 x 280 x 128 mm
Electrical parameters	100 - 240 V, 50/60 Hz
Electrical parameters	100 - 240 V, 50/60 Hz
Electrical parameters Weight	100 - 240 V, 50/60 Hz
·	100 - 240 V, 50/60 Hz
Weight	100 - 240 V, 50/60 Hz
Weight basic device	100 - 240 V, 50/60 Hz 5.0 kg

CUT External control panel

The external control panel allows the user to control the device from the left or right side of the unit. The greater distance is an additional protection from blades and moving parts.

Item No.

 External control panel CUT 5062
 10090050

 External control panel CUT 6062
 10090051



Highlights

- Free positioning due to long supply cable with 1.8 m length
- (suitable for right- and left-handers)
- Reaching over the blade is avoided
- Same user interface of device and control panel
- Secure stand due to rubber feet, no slipping
- User-friendly shape

Magnifier with illumination

When miniature samples have to be processed precisely, attention to detail is crucial. The illuminated magnifier mounted directly on the microtome basis is the perfect accessory to meet these requirements.

Item No.

Magnifier with illumination 100 - 240 V, 50/60 Hz

10090060



Highlights

- Rotatable and adjustable through flexible metal tube
- Lens (Ø 72 mm, diopter: 6)
- Light source: 63 x light-emitting diode (LED), neutral white
 - Dimmer (touch function)

MTR Bench top quick-freezing unit

The **MTR** quick-freezing unit consists of a compressor cooling system with a 2 m flexible isolation tube and a cooling block which can be adapted to a standard specimen clamp of different types of microtomes.



Specifications

Item No.

Cooling capacity	down to -45 °C	
Dimensions (W x D x H)	410 x 485 x 310 mm	

Weight

28 kg

MTR 230 V, 50/60 Hz for CUT series	10110000
MTR 230 V, 50/60 Hz for Cuttec S	10110001
MTR 115 V, 60 Hz for CUT series	10110002
MTR 115 V, 60 Hz for Cuttec S	10110003

Slee Fresh Design. New Ideas.

Microtome Cuttec S

Manual sliding microtome with precise mechanics and flexible specimen orientation



Cuttec S Manual sliding microtome

Cuttec S

The manual sliding microtome **Cuttec S** is designed for all applications in routine, research or industry, always focusing on the needs of the user. The precise mechanisms together with the smooth operation are contributing to best quality sections every day. Features like the specimen orientation are included as standard components.


-			•
Sp	eciti	cat	ions

os



Safe and easy operation

Keeping the safety of the user and specimen in mind, e.g. by the locking mechanism or the finger protection system





Handle for cutting

Brake



Specimen orientation

Specimen orientation on the x and y axis allows quick alignment of the specimen to the desired position.

Finger protection



Manipulations with the inserted knife are risky. To prevent injuries, the red finger guard offers protection.



Waste tray

The waste tray included in the standard equipment perfectly fits to the housing and collects the cutting waste. Emptying is fast and easy.





Operation is simple and all settings are within reach of the user. E.g. you can find the cutting thickness selection on the front side of the device. Simply set the number on the wheel.



Safety

Since the carriage of the Cuttec S is very smooth-running, it is important to brake it easily. This is achieved by the very easily accessible brake.



Perfect fit

The best microtome is nothing without the perfect blade. Slee offers both low and high profile blades that perfectly fit the Cuttec S.

Cryostats

The Slee cryostats stand for reliability, precision, safety and convenience for a wide range of applications in histopathology as well as in industry for quality control and materials research. Since the development of the world's first cryostat, Slee stands for the highest quality medical devices and products. The devices offer best ergonomic features and efficiency. The **MEV** and **MNT** series are equipped with a spacious cooling chamber, have intuitive controls and an automatic defrost function. The heart of all devices is the precision rotary microtome in proven Slee quality. A wide range of optional accessories allows adaptation to individual requirements.



Overview cryostats



MEV / MEV + Routine cryostat

Exchangeable standard knife or disposable blade holder

Specimen orientation

Low temperature storage area for up to 24 object holders

Power saving mode

Automatic motorized retraction

Options

2 quick freezing positions
 Object cooling (-45 °C)
 Extraction system

Specifications

Cutting thickness 0.5 - $100\ \mu m$

Trimming thickness 0.5 - 750 μm

Horizontal advance 28 mm

Vertical stroke 57 mm

Specimen orientation x/y axis 8°, z axis 360°

Specimen holders 22 and 35 mm Ø, with grip protection

Cryochamber temperature 0 °C down to -35 °C

MEV 680 x 760 x 1,110 mm (W x D x H)

MEV 127 kg, MEV + 154 kg

MEV +: product based on MEV platform including the following options: UV-C disinfection, 2 quick freezing positions and object cooling



MNT High-end cryostat

Exchangeable standard knife or disposable blade holder

Variable cutting speed

Specimen orientation

Low temperature storage area for up to 24 object holders

Power saving mode

Automatic motorized retraction

Options

2 quick freezing positions
 Object cooling (-45 °C)
 Extraction system

Specifications

Cutting thickness 0.5 - 100 μm

Trimming thickness 0.5 - 750 µm

Horizontal advance 28 mm

Vertical stroke 57 mm

Variable cutting speed 0.5 - 300 mm/s

Specimen orientation x/y axis 8°, z axis 360°

Specimen holders 22 and 35 mm Ø, with grip protection

Cryochamber temperature 0 °C down to -35 °C

MEV +, MNT 750 x 760 x 1,110 mm (W x D x H)

154 kg

MEV / MEV + Routine cryostat

The model **MEV** features convenient operation and a modern rotary microtome. The space-saving design has a large stainless steel cryo-chamber, an effective freezing bar with 24 positions and a cryochamber cooling temperature down to -35 °C.

Many years of experience in this market and regular feedback from customers enable us to provide the **MEV +** cryostat, covering the most common requirements most frequently needed in routine histology. The device is equipped with UV-C surface disinfection, 2 quick freezing positions and object cooling.



Item I	NO.

Item No.

MEV 230 V, 50/60 Hz	10150000
MEV 115 V, 60 Hz	10153000

MEV + 230 V, 50/60 Hz	10150700
MEV + 115 V, 60 Hz	10150701
MEV + including: UV-C disinfection, 2 quick freezing positions and object cooling	

Standard components

Specifications

Anti-roll plate	Cryochamber temperature	0 °C down to -35 °C
Specimen holders (5 x Ø 22 mm; 5 x Ø 35 mm)	Section thickness	
Section counter	range	0.5 - 100 µm
Disposable blade holder		0.5 - 2 µm in 0.5-µm-steps 2 - 20 µm in 1-µm-steps
(alternatively: standard knife holder)	Section thickness	20 - 50 µm in 2-µm-steps
····	settings	50 - 100 µm in 5-µm-steps
Heat extractor (1 pcs.)		0.5 - 750 µm
Rack for specimen holders (stainless steel)		0.5 - 2 µm in 0.5-µm-steps
	•••	2 - 20 µm in 1-µm-steps
Disposable blades (box with 50 pcs.)		20 - 50 µm in 2-µm-steps
	Trim thickness	50 - 150 µm in 5-µm-steps
CryoGlue embedding medium (125 ml)	settings	150 - 750 µm in 10-µm-steps
Cryostat low temperature oil (50 ml)	Horizontal advance	28 mm
Set of Allen keys	Vertical stroke	58 mm
Clear-cut brush	Specimen retraction	0 - 200 µm, selectable
Mains cable	Specimen orientation,	
	horizontal	8°
Manual	Specimen orientation,	
	vertical	8°
	Specimen orientation,	
	z axis	360°
	Electrical parameters	115 V, 60 Hz 230 V, 50/60 Hz
	Dimensions ($W \times D \times H$)	
	MEV	680 x 760 x 1.110 mm
	MEV + and all devices with object cooling option	750 x 760 x 1.100 mm

	127 kg MEV
Weight w/o accessories	154 kg MEV +



MEV stainless steel cryochamber with modern rotary microtome

Options		Item No.
2 quick freezing	positions	10159000
UV-C disinfectio	n 230 V, 50/60 Hz	10169000
UV-C disinfectio	n 115 V, 60 Hz	10169001
Object cooling 2	30 V, 50/60 Hz	10164000
Object cooling 11	5 V, 60 Hz	10164200
Debris extraction	n system 230 V, 50/60 Hz	10167000
Debris extraction	n system 115 V, 60 Hz	10167200

Optional accessories	ltem No.
Standard knife holder	10156010
Section waste cloth (set of 10 pcs.)	30000015
Specimen holder (Ø 22 mm; 5 pcs.)	30000002
Specimen holder (Ø 28 mm; 5 pcs.)	30000017
Specimen holder (Ø 35 mm; 5 pcs.)	30000000
Specimen holder (Ø 50 mm; 5 pcs.)	30000003
Rack for specimen holders (stainless steel)	31000769
Cork plates (Ø 20 mm; 100 pcs.)	30001001
CryoGlue embedding medium (4 x 125 ml)	30001100
Clear-cut brush	30001030
Anti-roll plate (disposable blade holder, plastic)	32001050
Anti-roll plate (standard knife holder, plastic)	32001049
Steel knife (16 cm-C-profile, 1 pcs.)	28000026
Disposable blades (cf. consumables)	
Ergosit laboratory chair	10157010

MNT High-end cryostat

The **MNT** high-end cryostat is designed for histopathology and research applications. The device is equipped with a fully automatic rotary microtome with extremely high mechanical stability and backlash-free roller guides. Furthermore, the device has a state-of-the-art control system.



Highlights

- Modern rotary microtome with highprecision automatic feed
- Integrated section counter
- Cutting motor with variable speed
- Large anti-roll plate
- Intuitive control
- Automatic defrost
- 24 freezing positions
- Extraction system (optional)
- 2 quick freezing positions (optional)
- UV-C disinfection (optional)
- Object cooling (optional)

Item No.

MNT 230 V, 50/60 Hz	10160000
MNT 115 V, 60 Hz	10162000

Standard components

Anti-roll plate
Specimen holders (5 x Ø 22 mm; 5 x Ø 35 mm)
Section counter
Disposable blade holder (alternatively: standard knife holder)
Heat extractor (1 pcs.)
Foot switch for motor drive
Rack for specimen holders (stainless steel)
Disposable blades (box with 50 pcs.)
CryoGlue embedding medium (125 ml)
Cryostat low temperature oil (50 ml)
Set of Allen keys
Clear-cut brush
Mains cable
Manual

Specifications

Cryochamber temperature	0 °C down to -35 °C
Section thickness range	0.5 - 100 µm
Section thickness settings	0.5 - 2 μm in 0.5-μm-steps 2 - 20 μm in 1-μm-steps 20 - 50 μm in 2-μm-steps 50 - 100 μm in 5-μm-steps
Trim thickness settings	0.5 - 750 μm 0.5 - 2 μm in 0.5-μm-steps 2 - 20 μm in 1-μm-steps 20 - 50 μm in 2-μm-steps 50 - 150 μm in 5-μm-steps 150 - 750 μm in 10-μm-steps
Horizontal advance	28 mm
Vertical stroke	58 mm
Sectioning speed	20 - 300 mm/s, selectable
Specimen retraction	0 - 200 µm, selectable
Specimen orientation, horizontal	8°
Specimen orientation, vertical	8°
Specimen orientation, z axis	360°
Electrical parameters	115 V, 60 Hz 230 V, 50/60 Hz
Dimensions (W x D x H)	750 x 760 x 1.100 mm
Weight w/o accessories	154 kg



MNT stainless steel cryochamber with modern rotary microtome and specimen holder

Options	Item No.
2 quick freezing positions	10159000
UV-C disinfection 230 V, 50/60 Hz	10169000
UV-C disinfection 115 V, 60 Hz	10169001
Object cooling 230 V, 50/60 Hz	10164000
Object cooling 115 V, 60 Hz	10164200
Debris extraction system 230 V, 50/60 Hz	10167000
Debris extraction system 115 V, 60 Hz	10167200

Standard knife holder	10156010
Section waste cloth (set of 10 pcs.)	30000015
Specimen holder (Ø 22 mm; 5 pcs.)	30000002
Specimen holder (Ø 28 mm; 5 pcs.)	30000017
Specimen holder (Ø 35 mm; 5 pcs.)	30000000
Specimen holder (Ø 50 mm; 5 pcs.)	30000003
Rack for specimen holders (stainless steel)	31000769
Cork plates (Ø 20 mm; 100 pcs.)	30001001
CryoGlue embedding medium (4 x 125 ml)	30001100
Clear-cut brush	30001030
Anti-roll plate (disposable blade holder, plastic)	32001050
Anti-roll plate (standard knife holder, plastic)	32001049
Steel knife (16 cm-C-profile, 1 pcs.)	28000026
Disposable blades (cf. consumables)	
Ergosit laboratory chair	10157010

Optional accessories

Item No.

Water baths & slide warmers

Slee offers a reliable and safe solution for every laboratory and all requirements. The devices are available as combination or as a single device





Slidetec Water / Heat

Water bath & slide warmer

Slidetec Heat

Slidetec Water

Water bath

Slidetec Water S

Water bath

Overview Water baths & slide warmers

13000500

13000501





Slidetec Water / Heat Water bath & slide warmer	
Specifications	
Water bath volume	2
Capacity slide warmer	30 slides
Temperature range	RT up to 60 °C (water bath) RT up to 80 °C (slide warmer)
Electrical parameters	115 V, 60 Hz 230 V, 50/60 Hz
Consumption	600 W
Dimensions ($W \times D \times H$)	370 x 560 x 230 mm
Weight	18 kg
	Item No.

Slidetec Water / Heat 230 V, 50/60 Hz

Slidetec Water / Heat 115 V, 60 Hz

Slidetec Heat

Slide warmer

Specifications

Capacity slide warmer	30 slides
Temperature range	RT up to 80 °C
Electrical parameters	115 V, 60 Hz 230 V, 50/60 Hz
Consumption	300 W
Dimensions ($W \times D \times H$)	350 x 370 x 230 mm
Weight	15 kg

	Item No.
Slidetec Heat 230 V, 50/60 Hz	13000510
Slidetec Heat 115 V, 60 Hz	13000511





Slidetec Water Water bath	
Specifications	
Water bath volume	21
Temperature range	RT up to 60 °C
Electrical parameters	115 V, 60 Hz 230 V, 50/60 Hz
Consumption	300 W
Dimensions ($W \times D \times H$)	350 x 370 x 230 mm
Weight	10 kg

Slidetec Water S	
Specifications	
specifications	
Water bath volume	1.6
Temperature range	RT up to 60 °C
Electrical parameters	115 V, 60 Hz 230 V, 50/60 Hz
Consumption	300 W
Dimensions ($W \times D \times H$)	280 x 280 x 100 mm
Weight	2 kg

	Item No.		Item No.
Slidetec Water 230 V, 50/60 Hz	13000520	Slidetec Water S 230 V, 50/60 Hz	13000530
Slidetec Water 115 V, 60 Hz	13000521	Slidetec Water S 115 V, 60 Hz	13000531
Optional accessories	Item No.	Optional accessories	Item No.
Lid for Slidetec Water or Water / Heat to cover the glass tray	13000550	Lid for Slidetec Water S	13000551

Staining systems

Slee offers three different staining systems for different demands. Each laboratory can be equipped with a suitable staining system according to its individual requirements.





MSM

Carousel slide stainer

Cromatec I / Cromatec II

Flexible staining system with highest throughput

MAS

Multi protocol stainer

MSM Carousel slide stainer

With its simple user interface and sophisticated technology, the **MSM** carousel stainer is designed to meet the requirements for routine staining in histology and cytology laboratories. The device is equipped with 24 incubation stations containing up to 400 ml. The flex-programming option allows different staining protocols while using the same reagents. An integrated UPS (uninterruptible power supply, with built-in batteries) ensures highest process reliability even in environments with frequent power failures. A reliable extraction system with carbon filter reduces contact with reagent vapors for increased workplace safety.



Highlights

- Easy loading and full process control due to rotating table principle
- Integrated UPS system protects your samples
- Flex-programming
- System status monitor
- Password protection
- Intuitive control panel

Item No.

MSM 100 - 240 V, 50/60 Hz

Standard components

Staining cuvettes (plastic, 24 pcs.)

Transport basket (plastic, 1 pcs.) capacity 30 standard size micro slides

Mains cable

Manual

Specifications

Staining cuvettes	
material	plastic
dimensions (W x D x H)	130 x 40 x 135 mm
volume	400 ml
Transport basket	
material	plastic
capacity	30 standard size micro slides
	20 staining programs,
Programming	freely programmable
Electrical parameters	100 - 230 V, 50/60 Hz
Dimensions (W x D x H)	870 x 870 x 750 mm
Weight	
•	

Options

Item No.

Hood for MTP / MSM (Perspex)	11000220
Staining cuvettes	12000260
Slide basket (30 slides)	12000261
Drying station	12000256
Exhaust fan	11000210
Exhaust fan	
incl. carbon filter	11000211
Carbon filter	11000254

Cromatec | / || Stainer with highest throughput

The **Cromatec** series represents maximum productivity and highest economy in routine histology and cytology. It combines consistent staining quality with extraordinary ease of operation of the device. A continuous loading of the baskets with up to 30 slides supports the user to fulfil the daily requirements and enables staining with highest throughput.

The Cromatec slide baskets can be processed directly in all Slee coverslippers. In case of using a different coverslipper, there are adapters available for using the baskets in the Cromatec product line.

The flexibility of the Slee Cromatec stainer is unique. This singularity is characterized by individually programmable time settings for each station and freely selectable positions for the washing cuvettes. The cleaning of the exhaust air is accomplished by the integrated carbon filter or by a connection to a central extraction system. The very quiet operating noise avoids any disturbance. Due to the compact and space saving design, the stainer can be easily integrated into your laboratory. To safeguard the operation of the unit in case of power failures, every device is equipped as standard with an integrated uninterruptible power supply (UPS).

Highlights

- Highest throughput in routine, e.g. H&E staining
- Individual time settings, station for station, for maximum flexibility
- Continuous loading with slide baskets
- Up to 6 washing cuvettes with controlled fresh water supply
- Reagent management system for maximum
 and consistent staining quality
- Smart device connectivity for monitoring staining processes, apps for iOS and Android
- Very quiet operating noise
- Integrated exhaust cleaning with carbon filter
- Easy handling via 7" touch display
- Integrated LED illumination of the working area
- Integrated uninterruptible power supply

Item No.

Cromatec 100 - 240 V, 50/60 Hz	17000000
Cromatec II 100 - 240 V, 50/60 Hz	17000001

Highest flexibility

Cromatec I	Cromatec II
High process flexibility	High process flexibility
Maximum throughput	Maximum throughput
	Additional heating station



Cromatec // Stainer with highest throughput

Cromatec II is based on model **Cromatec I** but offers an additional heating station. According to the user's requirement, it can be used as de-paraffinization or heating station. When this station is used as a de-paraffinization station, the heating function is additionally supported by a laminar air flow to warm up the slides in the slide basket quickly and evenly.



20

Cromatec II

cuvette as heating station

Highlights Cromatec II

- Integrated heating station
- Alternatively usable for de-paraffinization or heating
- Easy to remove heating station for easy cleaning
- Intuitively programmable heating parameters

Standard components

Cromatec I or Cromatec II	Number of
Staining cuvettes (20 pcs.)	Capacity o
Washing cuvettes (6 pcs.)	Loading ca
Heating station (only Cromatec II)	Throughpu
Basket carrier (6 pcs.)	Volume sta
Slide baskets (6 pcs.)	washing cu
T	Number of
Transport container with lifter	Loading / u
Xylene container insert	
with cover for unloading station	Programme
Supply and drain hose	Incubation
Mains cable	
Manual	
	Exhaust / e

Specifications	Cromatec	I Cromatec II
Number of stations	20	
Capacity of slide baskets	30 slides	
Loading capacity	20 slide ba	skets
Throughput slides	up to 1,800	pcs./hrs.
Volume staining / washing cuvette	400 ml	
Number of washing cuvettes	up to 6	
Loading / unloading stations	5 slide basł	kets each
Programmes	20 program up to 20 ste	
Incubation period	5 sec. up to	1 hrs.
Exhaust / exhaust air volume	up to 200 n nominal dia for rear cor to central e system Ø 10	ameter nnection extraction
UPS back-up time	up to 4 hrs.	
Selectable temperature range	_	30 °C up to 70 °C
Process time	_	0 sec. up to 59 min., 59 sec.
Electrical parameters	100 - 240 V,	50/60 Hz
Dimensions ($W \times D \times H$)	1,560 x 640	x 620 mm
Weight	110 kg	115 kg

Optional accessories

Item No.

(20 slides) 410009	00


Further adapters on request

Cromatec I and Cromatec II

The devices can be adapted accordingly to the use of slide baskets from other manufacturers. Please contact us if required.

Easy operation

Everything under control at all times. Super easy and absolutely reliable.





Under control

7" touch display for real-time process monitoring as well as fast and direct interaction with the device. Designed for easy and effective parameter settings, multilingual.





All steps and their individual run time are clearly visible and under control; at any time. Start and end times are clearly visible to control the workflow.

Real-time monitoring via app on smart device possible.

UNITED TRACTIONS	11042016	Statistics.
	test attest	
A VALUE ALANS	CALCER !!	
Avtail Tap		
Nager of Product of Concerns, Name	14	ONOR
	And the second sec	COLUMN TWO IS NOT

Reagent Management System

The Reagent Management System helps the user to schedule the exact timing of changing the reagents. This ensures reproducible, high-quality staining run by run.



Up to 20 user-defined logs can be saved under individual names. The Cromatec stainer enables the user to define the process time for each single step.



Loading station

Continuous loading using the loading station. Baskets are automatically taken out of the loading station when the Cromatec is ready to process the next staining step.



Easy unloading

Customized

protocols

Easy unloading of 3 slide baskets using the special lifter. The removed baskets can be temporarily stored in the transport container which is also included in the standard equipment of the device.

Cuvette arrangement

Filling of the reagents or cleaning of the cuvettes by simple removal. Washing cuvettes can be freely positioned or used as additional staining cuvettes.



Safety



In case of a power failure the Cromatec processes the staining up to 4 hours due to the integrated uninterruptible power supply (UPS) and finishes the protocols safely. The power failure is shown on the display and in the app.

Slee Device Manager App

for Cromatec I / II

Interruptions in the staining process lead to bad results and consequently to high manual reworking efforts and sometimes even to a loss of the specimen. Bluetooth offers an easy possibility to connect tablets and smartphones with the Cromatec.

The current status of the staining process in real-time can

be monitored at any time with the Slee Device View App. In case of any interruption (e.g. power failure) or an unauthorized interference (e.g. opening the hood) an information or warning message is provided by the app.

The app enables the user to monitor and display several Cromatec stainers simultaneously.



Slee Device View App. Management at its best.

MAS Multi protocol stainer

The tissue stainer **MAS** combines flexibility with speed and opens new dimensions in the field of automation. Due to the large number of 44 stations it is possible to work simultaneously with different staining protocols. The device can process up to 12 baskets containing 30 slides each. Programming and process control is executed via colored LCD display.

The Reagent Management System (RMS) ensures high sample quality and helps to reduce consumption and costs. User safety and comfort are ensured by a highly efficient integrated exhaust system including carbon filter.

Highlights

- 4 x loading stations
- 4 x unloading stations
- 6 x washing cuvettes with controlled fresh water inlet
- 30 x staining stations with agitation
- 2 drying stations (optional, in combination with 4 water baths)
- Carbon filter or tubing
 for exhaust system
- Universal power input 230 V, 50/60 Hz

Item No.

MAS 230 V, 50/60 Hz	14000500
MAS 230 V, 50/60 Hz with drying stations	14000502
MAS 230 V, 50/60 Hz with conveyer to coverslipper MCS I	14000600
MAS 230 V, 50/60 Hz with conveyer to coverslipper MCS I and drying stations	14000504
MAS 115 V, 60 Hz	on demand





MAS interior with cuvettes

Standard components	MAS	MAS with drying stations	MAS with conveyer to coverslipper MCS I	MAS with conveyer to coverslipper MCS I and drying stations
Loading stations (4 pcs.)	✓	~	~	~
Unloading stations (4 pcs.)	~	~	~	~
Staining cuvettes (30 pcs. à 360 ml)	•	~	~	✓
Washing cuvettes (6 pcs.)	~		~	
Washing cuvettes (4 pcs.)		✓		~
Drying stations (2 pcs.)		~		~
Slide baskets				
(4 pcs. up to 30 slides each) Carbon filter	·	· · · · ·	✓	•
Corbon flitter Conveyer system to coverslipper MCS I	•	v	~	Ĵ
Mains cable	~	~	~	~
Manual	•	~	~	~






Specifications

Max. number	
of program steps	40
Incubation time	
for each station	1 sec. up to 59 min.
	adjustable drain time from 0 to 0 and
Drip collection	adjustable drain time from 0 to 9 sec. patented drip collection technology
Stations, total	44
	4 loading stations
	4 unloading stations
	30 incubation stations with agitation
Including	6 washing stations for running water
	2 drying stations
	(temperature adjustable from 40 °C up to 90 °C)
Optional	with 4 washing stations
-	270.1/ 50/(0.1)-
Electrical parameters	230 V, 50/60 Hz
Dimensions ($W \times D \times H$)	1,210 x 670 x 640 mm
	415 L
Weight w/o accessories	115 kg

Coverslippers

Highly reliable systems for a smooth workflow in the laboratory. The Slee coverslippers operate to the highest quality standards.

Make your workflows more effective!





MCS I

Coverslipper (to be combined with MAS multi protocol stainer)

MCS II

Coverslipper

MCS | Coverslipper (to be combined with MAS multi protocol stainer)

Very efficient coverslipper in modular design. The combination uses a minimum of space and is a reliable device for the automation of your laboratory – also in times of small budgets.

The coverslipper **MCS I** can be directly connected to the stainer **MAS**. Simplify work-flows: staining and coverslipping in one step!



Highlights

- MCS I can be directly connected to the stainer MAS
- Modular design
- Simplified step of manual handover of the sample holders to full automation
- Space saving combination
- Affordable price

Item No.

14000000

MCS I 230 V, 50/60 Hz

MCS I 115 V, 60 Hz

on demand



MAS multi protocol stainer (not included)



Standard components

Specifications

Slide baskets	Processing speed	up to 500 slides / hrs.
(8 pcs. up to 30 slides each)		
	Dispensing	
Cover glass holder (50 and 60 mm, 2 pcs.)	volume	30 - 150 µl
Carbon filter (2 pcs.)	Dimensions ($W \times D \times H$)	
Mains cable	Weight w/o accessories	65 kg

MCS // Coverslipper (stand-alone)

The innovative coverslipping technology enables an increased throughput and high reproducibility. The **MCS II** coverslipper is equipped with highest quality standards, coverslipping is processed separately for each single glass. Fast and without bubbles. This method guarantees a reliable throughput. The **MCS II** coverslipper is designed as an open and stand-alone system.



Highlights

- High throughput of up to 360 slides per hour
- Regulated by a 7-step speed control
- Applicable to micro slide racks of different automated staining systems
- Easy integration into the workflow of a routine laboratory

Item No.

MCS II 100 - 240 V, 50/60 Hz 14000100

Standard components

Specifications

Slide baskets	Processing speed	up to 360 slides / hrs.
(8 pcs. up to 30 slides each)		
	Dispensing	
Cover glass holder (50 and 60 mm, 2 pcs.)	volume	40 - 200 µl
Carbon filter (2 pcs.)	Electrical parameters	100 - 240 V, 50/60 Hz
Mains cable	Dimensions (W x D x H)	500 x 540 x 640 mm
Manual	Weight w/o accessories	59 kg



Slee offers two different centrifuge models for diverse requirements and applications in laboratory routine. Slee centrifuges allow you to use the respective model flexibly, customize it and increase the efficiency of your laboratory.





CS I Cytocentrifuge

CS II

Cytocentrifuge with 10 memory programmes, equipped with cooling depending on model

CS / / CS // Cytocentrifuges

CS I and **CS II** centrifuges are a cost-effective alternative for monolayer cell preparation, providing consistent performance and user friendliness. The systems are equipped with an open or closed rotor for up to 12 loading positions which can be easily removed for external loading.

Single or double sample chambers are available as disposable or reusable after proper cleaning. For a flexible use of the system a variety of sediment rotors are available on request. The **CS II** centrifuge is depending on the model equipped with cooling. Up to 10 memory programmes can be safed.

Highlights

Flexible selection and handling of rotors

- Cytocentrifugation open or closed (12 loading positions)
- Easily removable rotor for outside loading
- Large variety of rotors available (sediment, cytocentrifuge)
- CS II with optional cooling and up to 10 memory programmes

Suitable consumables

- Cytofunnel single or double (reusable or disposable)
- Large volume ECOfunnel[®] (reusable or disposable)
- Filter cards

Easy and safe handling

- Convenient preparation
- Slide clips applicable to
 reusable and disposable funnels
- Slide label readable at any time
- Indication of the RCF during centrifugation

Item No.

Item No.

CS I 230 V, 50/60 Hz Open rotor	15500000
CS I 230 V, 50/60 Hz Closed rotor	15500001
CS I 115 V, 60 Hz	on demand

CS II 230 V, 50/60 Hz	
Open rotor	15500100
CS II 230 V, 50/60 Hz	
Closed rotor	15500101
CS II 230 V, 50/60 Hz	
Open rotor, with cooling	15501100
CS II 230 V, 50/60 Hz	
Closed rotor, with cooling	15501101
CS II 115 V, 60 Hz	on demand





CS rotor with 12 loading positions

Open rotor	Closed rotor	Open rotor	Closed rotor
~		~	
	~		v
✓	~	✓	
✓		~	
✓	~	~	~
✓	~	✓	~
✓	✓	✓	~
J	J	J	J
-		· · · · · · · · · · · · · · · · · · ·	

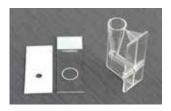




Specifications	CSI	CS II
Application	cytology	cytology, laboratory
Cooling / temperature	-	down to -20 °C (optional)
Cytofunnel capacity	single 0.5 ml / chamber double 0.5 ml / chamber ECOfunnel® 5 ml / chamber	single 0.5 ml / chamber double 0.5 ml / chamber ECOfunnel® 5 ml / chamber
Memory programmes	-	up to 10
Rotor capacity	up to 12	up to 12
Applicable rotors	cellclip rotor (cytocentrifugation) swing-out rotor (different sizes) fixed angle rotor (different sizes)	cellclip rotor (cytocentrifugation) swing-out rotor (different sizes) fixed angle rotor (different sizes)
Centrifuge operation	up to 6,000 rpm depending on the selected rotor), timer 0 - 99 min.	up to 15,000 rpm depending on the selected rotor), timer 0 - 99 min.
Safety	automatic rotor recognition, lid locking and holding	automatic rotor recognition, lid locking and holding
Electrical parameters	230 V, 50/60 Hz	230 V, 50/60 Hz
Dimensions ($W \times D \times H$)	370 x 430 x 260 mm	400 x 700 x 350 mm
Weight	25 kg	29 kg


Reusable preparation systems

Cytofunnel single, reusable	Quantity	Item No.
Cellclip	1 pcs.	39910031
Cytofunnel single	12 pcs.	39910000
Filter cards (only for cytofunnel single 39910000) up to 0.5 ml	200 pcs.	39910001
Filter cards (only for cytofunnel single 39910000) thin, up to 0.4 ml	200 pcs.	39910006
Cellslides single, uncoated	100 pcs.	39910002
Cellslides single, coated	100 pcs.	39910003




Cytofunnel single, reusable

Cytofunnel double, reusable	Quantity	Item No.
Cellclip		39910031
Cytofunnel double	12 pcs.	
Filter cards for cytofunnel double up to 2 x 0.5 ml	500 pcs.	
Cellslides double, uncoated (only for cytofunnel double, reusable 39910010)		39910012



Cytofunnel double, reusable

Cytofunnel ECOfunnel®, reusable	Quantity	Item No.
Cellclip		39910031
Cytofunnel ECOfunnel®	12 pcs.	
ECOseal seal for ECOfunnel®	100 pcs.	
ECOslides, coated	100 pcs.	39910022



Cytofunnel ECOfunnel[®], reusable

Accessories and consumables for third party products

All components of the CS centrifuge series like funnels, filter cards and slides are compatible to the Thermo Fisher / Shandon Cytospin series. To use CS centrifuge consumables in these third-party products, simply replace the original clip with the CS series cellclip Item No. 39910030.

Rotors

Rotor (closed)	Item No.
CS centrifuge, removable, 12 positions	39910100
Rotor (open)	Item No.
CS centrifuge, removable, 12 positions	39910050
EASY rotor (closed)	Item No.
12 positions without staiplass staal align	
12 positions, without stainless steel clips, for EASY / double cytofunnel	15500600
	15500600
	15500600
	15500600 Item No.
for EASY / double cytofunnel	
for EASY / double cytofunnel EASY rotor (open)	
for EASY / double cytofunnel EASY rotor (open) 12 positions, without stainless steel clips,	Item No.
for EASY / double cytofunnel EASY rotor (open) 12 positions, without stainless steel clips,	Item No.
for EASY / double cytofunnel EASY rotor (open) 12 positions, without stainless steel clips, for EASY / double cytofunnel	Item No. 15500601

Swing-out rotor 6-point	Item No.
for 50 ml	39910043
Adapter for 15 ml (only for 39910043)	39910044















Cellclip of the CS series

Third-party cellclip

The **cellclip of the CS series** an be easily exchanged for a third-party cellclip!

Disposable preparation systems

EASY cytology funnel can only be used in Thermo Cytospin or with the EASY rotor of the **CS** centrifuge!

EASY cytofunnel single, disposable	Quantity	Item No.
With white filter card up to 0.5 ml	40 pcs.	39910090
With brown filter card up to 0.5 ml		on demand



EASY cytofunnel single

EASY cytofunnel double, disposable	Quantity	Item No.
With white filter card up to 2 x 0.5 ml		39910091
With brown filter card up to 2 x 0.5 ml		on demand



EASY cytofunnel double





Cytofunnel single, disposable

Cytofunnel double, disposable	Quantity	Item No.
Cellclip	1 pcs.	39910031
Cytofunnel double, sample chamber with 2 shifted holes, up to 2 x 0.5 ml	100 pcs.	39910014
Cytofunnel double, sample chamber with 2 shifted holes, up to 2 x 0.5 ml	500 pcs.	39910015
Cellslides double, uncoated (only for cytofunnel double 39910015)	100 pcs.	39910016
Cellslides double, coated (only for cytofunnel double 39910015)		on demand



Cytofunnel double, disposable


ECOfunnel®, disposable	Quantity	Item No.
Cellclip		39910031
ECOfunnel®, up to 5 ml		39910023
ECOfunnel [®] , up to 5 ml	500 pcs.	
ECOslides, coated	100 pcs.	39910022
ECOslides, uncoated		on demand




ECOfunnel®, disposable



Slee printer solutions improve patient safety in your laboratory and help optimize daily workflow. Sources of error are eliminated, e.g. unintentional detachment of labels, smudging or illegibility of handwriting.





Printtec S Slide printer

Printtec C Single cassette printer

Autoloader

Batch printer

Overview Printers, Autoloader





Printtec S

Slide printer

100 slides per magazine, programmable ID chip, slide counter

Printtec C Single cassette printer

1 cassette is inserted manually and removed after printing.

Output tray: 15 slides

Printing speed black monochrome multicolor

9 slides / min. 5 slides / min. 4 slides / min.

Printing speed cassette printing (single)	
black	9 cassettes / min.
monochrome	6 cassettes / min.
multicolor	5 cassettes / min.

Specifications

100 - 240 V, 50/60 Hz

180 x 320 x 218 mm (W \times D \times H)

7.6 kg

Specifications

100 - 240 V, 50/60 Hz

222 x 244 x 244 mm ($W \times D \times H$)

7.5 kg



Autoloader

for batch printing*

Loading chutes: 4 magazines x 40 cassettes Output: 7 cassettes Output extension tray: 10 cassettes, multiple extendable +10, +10, +10 cassettes

Output tray: 7 cassettes

Printing speed in combination with Printtec C	
black	8 cassettes / min.
monochrome	5 cassettes / min.
multicolor	4 cassettes / min.

Specifications

100 - 240 V, 50/60 Hz

304 x 658 x 490 mm (W \times D \times H)

33.6 kg

* Note: Cannot be used separately, but only in combination with the single cassette printer Printtec C!

Printtec S **Slide printer**

Slee's **Printtec S** slide printer can significantly increase the efficiency of your lab while helping to reduce the risk of misidentification of specimens. It prints directly onto slides, eliminating handwriting or expensive, difficult to apply xylene-resistant labels.

With impressive 300 dpi print resolution, you can print text, graphics and logos along with high-resolution linear and 2D bar codes on every slide you process. Printtec S is also a COLOR slide printer. This revolutionary feature lets you purchase and keep inventory of only one slide color – plain white. With the slide printer you can print a wide range of colors and patterns for faster identification.



Highlights

- Black or full color printing of text, graphics, barcodes and QR codes on demand
- Reduction of inventory effort for different colored slides by using only pure white slides and printing in color
- Output tray capacity: 15 slides
- Magazine capacity: 100 slides with programmable ID chip and slide counter

- Print directly onto slides
- Small footprint
- Chemical and UV resistant print to withstand common processes in laboratories - reliable identification of slides even after several years
- USB 2.0 interface for easy and direct connection to Windows 8.1 / 10 based devices like PCs and tablets

Standard components

Item No.

Blue slide magazine for 100 slides	Printtec S 100 - 240 V, 50/60 Hz	10050001
Standard ribbon (black, 1 pcs.)	Printtec S with high pressure 100 - 240 V, 50/60 Hz	10050004
Slides	100 - 240 V, 30/00 HZ	10030004
USB cable		
Printtec cleaning pen		
Mains cable		
Memory card with manuals		
Quick start guide		

Optional accessories	Item No.	
Blue slide magazine for 100 slides, spare magazine to optimize the		
workflow	39300002	
Colored ribbon for Printtec S standard		
and Printtee S with high pressure, TC 1	39300008	
Colored ribbon for Printtec S standard, TC 2	39300007	
Colored ribbon for Printtec S standard		
and Printtec S with high pressure	39300005	
Monochrome ribbon black for Printtec S standard and Printtec S with		
high pressure, TC 1	39300006	
Monochrome ribbon black		
for Printtec S standard, TC 2	39300009	
Printtec cleaning pen	39300015	
Barcode Scanner Datalogic Medical Grade 2D incl. stand	70700011	
	39300011	
Printhead	39300001	
PTNet server	39300014	

Specifications

Capacity	
magazine	100 slides in the magazine, programmable ID, slide counter
output tray	15 slides
Printing speed	
black	9 slides / min.
monochrome	5 slides / min.
multicolor	4 slides / min.
Electrical parameters	100 - 240 V, 50/60 Hz
Dimensions (W x D x H)	180 x 320 x 218 mm
Weight w/o accessories	7.6 kg

Further accessories on request





Easy handling

Printtec S is designed for efficient, hands-free operation. Slides are stored in easy-to-load magazines - away from dust and other potential contaminants. It takes just a few seconds to change the magazine if you need standard slides for one study and positively-charged slides for others. The level of slides remaining in a magazine is easily viewed through the magazine's transparent blue LED backlit case.



Direct print

Prints directly onto slides - eliminates illegible handwritings or labels that are hard to apply and can potentially fall off. Avoids disturbances of laboratory equipment.



Free PTLab[™] software - template-driven software for your individual design and data workflow and configurable data stream connection to LIS systems.

Free software

Output extension for Printtec S, slide printer

The output extension for up to 100 slides enables the **Printtec S** to print larger quantities of slides without interruption.

Item No.

Output extension for up to 100 slides

39300003



Printtec C Single cassette printer

Slee's cassette printer **Printtec C** can significantly increase the efficiency of the laboratory and at the same time reduce the risk of misidentification of specimens. The cassette printer **Printtec C** prints in black, monochrome or multicolor as required! The user can print manually loaded cassettes with texts, graphics and logos along with linear and 2D bar codes directly onto the printing surface of the cassettes. This enables a more efficient workflow and additionally increases the safety for the patient.



Item No.

Printtec C 100 - 240 V, 50/60 Hz 10050002

Standard components

Specifications

Cassettes	Capacity
Standard ribbon, black, 1 pcs.	
USB cable	1 cassette
Printtec cleaning pen Mains cable	Printing speed cassette printing (single)
Memory card with manuals	black
Quick start guide	monochrome

1 cassette	The cassette is inserted manually and removed after printing.
Printing speed cassette printing (single)	
black	9 cassettes / min.
monochrome	6 cassettes / min.
multicolor	5 cassettes / min.
Electrical parameters	100 - 240 V, 50/60 Hz
Dimensions (W x D x H)	222 x 244 x 244 mm
Weight w/o accessories	7.5 kg

Optional accessories	Item No.
Colored ribbon for Printtec C, TC 1	39300008
Monochrome ribbon black	
for Printtec C, TC 1	39300006
Printtec cleaning pen	39300015
Barcode scanner Datalogic Medical	70700011
Grade 2D incl. stand	39300011
Printhead	39300001
PTNet server	39300014
Further accessories on request	

Slee Product Catalog 107




Direct print

Prints directly onto cassettes - eliminates illegible handwritings or labels that are hard to apply and can potentially fall off.



Free software

Free PTLab[™] software - template-driven software for your individual design and data workflow and configurable data stream connection to LIS systems.



Easy handling

A cassette is inserted manually and the print is started via the operating software. When the print is finished, the cassette is removed again.

Single cassette printer



One cassette at a time is loaded for single cassette print. Printing speed is extremely fast at about 6 seconds per cassette.



Variety of colors

The cassettes can be printed in black, single color or multicolor, depending on your needs! The possibility of color variation significantly increases the safety and efficiency of the laboratory.

 The autoloader version is available as an expansion to the Printtec C single cassette printer.





4 x 40 cassettes can be automatically loaded for a batch print. Printing speed is very fast at about 8 seconds per cassette.

Slee Always focusing on patient's well-being.

Autoloader* for batch printing and color variations

The expansion of the cassette printer **Printtec C** with the **Autoloader** offers even more efficiency to the workflow of the laboratory while reducing the risk of misidentification of specimens. The **Autoloader** has been specially designed for fast and efficient processing. The 4 cassette reservoirs tremendously increase the number of the possible cassette prints. The magazine with the cassettes is simply inserted into one of the 4 loading chutes.

The quantity of remaining cassettes can be easily controlled through the front of the transparent magazine, illuminated with blue LED backlight, but is additionally displayed on the LCD screen.



Highlights

- 4 transparent loading chutes with a capacity of up to 40 cassettes / magazine
- Capacity of up to 160 cassettes for on-demand or batch printing
- Output capacity: 7 cassettes, expandable with 10 cassettes with each output extension tray
- Possible forwarding of the cassettes via the output tray extension to the processing station
- Prints on standard cassettes with 35° to 45° angles with either lid on or lid off, no adjustments needed
- Printing speed*:
 - up to 8 cassettes per minute (black)
 - up to 5 cassettes per minute (monochrome)
 - up to 4 cassettes per minute (multicolor)
- USB 2.0 interface for easy and direct connection to Windows 8.1 / 10 based devices like PCs and tablets

* Note: Cannot be used separately, but only in combination with the single cassette printer Printtec C!

Item No.

Autoloader 110 - 240 V, 50/60 Hz for cassette printer Printtec C*

10050003

Standard components


Specifications

Capacity
Loading chutes
Output
Output extension tray
Printing speed in combination with Printtec C*
black

Optional accessories	Item No.
Magazine for loading chutes	
incl. separator, set of 4	39300004
Output extension tray	10510000
6-pin-mini-DIN cable	39300017
Further accessories on request	

Loading chutes	4 magazines x 40 cassettes
Output	7 cassettes
Output extension tray	10 cassettes, multiple exten- dable +10, +10, +10 cassettes
Printing speed in combination with Printtec C*	
black	8 cassettes / min.
monochrome	5 cassettes / min.
multicolor	4 cassettes / min.
Electrical parameters	110 - 240 V, 50/60 Hz
Dimensions (W × D × H)	305 x 658 x 490 mm
Weight w/o accessories	33.6 kg

* Note: Cannot be used separately, but only in combination with the single cassette printer Printtec C!



Output extension tray



The extension of the output tray is multipe expandable with +10 cassettes each. A simple plug-in extends the output area so the workflow becomes more relaxing.



Direct print

Prints directly onto cassettes - eliminates illegible handwritings or labels that are hard to apply and can potentially fall off.

Free software



Free PTLab[™] software - template-driven software for your individual design and data workflow and configurable data stream connection to LIS systems.



Easy handling

Illuminated

loading chutes

The Autoloader version in combination with the Printtec C has been specially designed for fast and efficient processing. The magazines with the cassettes are simply inserted into the loading chutes.

Single cassette printer



The printer is also available separately without Autoloader. Load one cassette at a time. Printing speed is extremely fast at about 6 seconds per cassette.



The number of remaining cassettes can be easily seen through the transparent loading chutes with blue LED backlight. Autoloader version*



4 x 40 cassettes can be automatically loaded for a batch print. Printing speed is very fast at about 8 seconds per cassette.

* The Autoloader version is available as an extension to the single cassette printer Printtec C.



Ergonomic workplaces

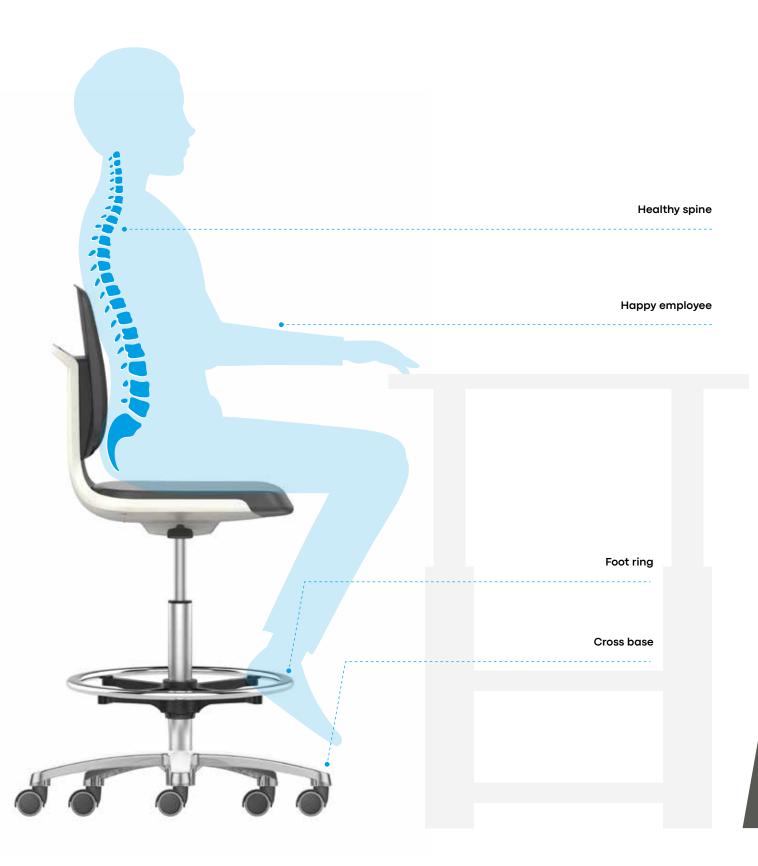
The **Ergotec** workplaces of Slee are the perfect solution for your laboratory set-up. The highquality ergonomic **Ergotec** working tables are manufactured according to your individual requirements.

The **Ergosit** is a true enrichment for your laboratory. It is a user-friendly, ergonomically sophisticated laboratory chair which increases workplace quality and employee satisfaction. Customize your chairs and inspire your employees! Our ergonomic workstations are suitable for many applications. The dimensions, heights and colors can be customized to the greatest possible extent. The design of the tables can be highly customized to meet customer needs and requirements. This allows us to manufacture the ultimate workstation perfectly suited to the particular ambient requirements.

The integration of different modules in the table top, such as cooling plate and water bath, is also available. The placement of the modules takes place individually according to customer requests.

Ergosit laboratory chair

With stop & go castors (high version) and foot ring



Item No.

Ergosit high version	10157010
Ergosit low version	10157011
Ergosit low version	10157011

Options*

Specifications

Cover fabric	Seat height high version	560 up to 810 mm
Seat color (cf. color palette on the right)	Seat height low version	450 up to 650 mm
Seat height	Cleanroom class	3 according to ISO 14644-1
Armrests		integral foam
*Contact us for further information.	Cover fabric	(extremely robust and durable)
	Seat color	integral foam black 2000
	Seat support	plastic parts gray-white
	Cross base	polished aluminum
	Stop & go castors	Ergosit high version only (Item No. 10157010)

Highlights

- 3D flex function in the back
- Flexible front edge of the seat
- Adjustable height
- Seat shell in various colors
- Handle on the backrest
- GMP compliant
- Contributes to increasing the quality of the workplace and employee satisfaction
- Hygienic-design (minimal joints, resistant

to disinfectants and chemicals, anti-bacterial and anti-germ effects)

- Low weight, mobile through handle, compact design
- Ergonomic and comfortable, complicated adjustments and settings become redundant thanks to the innovative flex functions: seat front edge and backrest

Ergotec worktable

Ergonomic design.

Physiotherapists and occupational physicians increasingly attach great importance to the ergonomic design of workplaces, in particular the height adjustment of working desks. These desks help to avoid premature fatigue, joint and back pain while working. The **Ergotec** series worktables support this comprehensively.

The design of the tables makes it very easy to switch between sitting and standing while working. Up to 4 different table heights can be saved electronically and recalled by simply pressing a button. This enables users to set their desired working height at any time and adapt it to their current needs. Ergonomic cutouts in the table for the laboratory chairs create optimal seating and working comfort for the user.



Item No.

Ergotec - standard version with height adjustment 1,800 x 800 mm

10120001

More versions on demand

Options*	Item No.
Integrated water bath	10120002
Integrated cooling plate	10120003
Cable channel*	10120004
Workplace with LED illumination*	10120005
Undertable drawer*	10120006
Ergonomic cutout	on demand
*Contact us for further information.	

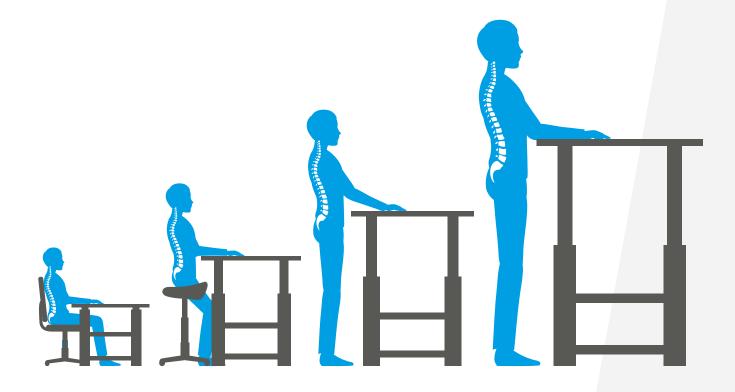
Specifications	

Range of height adjustment	660 up to 1,100 mm
Programmable height levels	4 memory settings
Maximum load	400 kg
Thickness of table top	30 mm
Color of table top	selectable
Maximum dimensions (possible customization)	2,000 x 1,000 mm
Cooling plate dimensions	300 x 320 mm
Cooling plate temperature	+15 °C down to -15 °C
Water bath dimensions	260 x 214 x 60 mm
Water bath temperature	RT up to 85 °C

Dimensions, color and equipment are individually selectable!



Ergotec worktable with illumination and Ergosit laboratory chair





Undertable drawer

Optionally available. Smaller parts can be stored safely directly at the place. You have everything within reach (image may differ).



Optionally available. Have a neat and clean desktop. All cables remain hidden. The appropriate switches, sockets and USB ports are set according to your personal requirements.

Cable channel

Programmable

height levels



LED illumination

Optionally available. For a perfectly illuminated workplace at all times. Supports fatigue-free work through optimally coordinated LUX strengths.



Sitting, standing, sitting. Staying mobile while working has never been easier. The height adjustment turns a static workstation into an active one.



Cooling plate

The cooling plate can be integrated directly into the tabletop at your desired location. The work surface is not displaced by an additional device. Easy to clean.



Water bath

Integrate the water bath directly into the tabletop at your desired location. Keeping all structures flat improves the workflow. Easy filling and emptying.

Consumables

All Slee consumables are subject to the highest quality requirements. Our product range includes blades with plasma coating, blades with PTFE coating, tissue embedding paraffin, slides and coverslips as well as the CryoGlue embedding medium and other consumables.



High quality microtome blades LPS, LPH, HPS, PTFE coated

The Slee blades for microtomes feature a special plasma technology, that considerably improves the sharpness as well as the durability of the blades. In addition, further blades with innovative PTFE coating are available. All Slee microtome blades are made of surgical steel.

Disposable blades (plasma coated)	ltem No.	Disposable blades (PTFE coated)	Item No.
Low profile plasma LPS for soft specimens, 50 pcs. / box	28407005	Low profile suitable for all types of specimens, 50 pcs. / box	28407000
Low profile plasma LPH		High profile suitable for all types	
for hard specimens, 50 pcs. / box	28407004	of specimens, 50 pcs. / box	28408000

High profile plasma HPS for soft specimens, 50 pcs. / box

28407007



Paratec Premium, **Paratec Tissue embedding paraffin**

Paratec Premium consists of highly purified paraffin. With polymer additive for precise embedding and cutting, melting range 54 - 57 °C. Slee paraffin is DSMO-free.

Paratec Premium	Item No.	Paratec	Item No.
Premium paraffin 1 kg	30010004	Paraffin without polymer additive	
2.5 kg	30010006	melting range 54 - 56 °C 20 kg	30010002
10 kg	30010008		



Slides / coverslips and accessory in premium quality

Perfect accessory for the Slee **Printtec S** slide printer / **MCS I & MCS II** coverslippers, **MEV / MEV +** and **MNT** cryostats.

Slides	Item No.	Coverslips	Item No.
StarFrost® slides		StarFrost [®] coverslips	
26 x 76 x 1.0 mm,		24 x 50 mm, 100 pcs. / box	30001051
ground edges 90°,			
clipped slide corners 45° angle,		StarFrost [®] coverslips	
color frosted marking area about 20 mm		24 x 55 mm, 100 pcs. / box	30001052
(available in white, orange, blue, green,			
yellow, pink)	a sa alla sa assa al	StarFrost® coverslips	70001057
50 pcs. / box	on demand	24 x 60 mm, 100 pcs. / box	30001053
StarFrost® slides			
26 x 76 x 1.0 mm, adhesive,			
ground edges 90°,			
clipped slide corners 45° angle,			
color frosted marking area about 20 mm			
(available in white, orange, blue, green,			
yellow, pink)			
50 pcs. / box	on demand	Accessory	
		for cryostats	Item No.
StarFrost [®] slides			
26 x 76 x 1.0 mm, advanced adhesive,		CryoGlue embedding medium (4 x 125 ml)	30001100
ground edges 90°,			70001011
clipped slide corners 45° angle,		Cryostat low temperature oil, 50 ml	30001011
color frosted marking area about 20 mm			7000015
(available in white, orange, blue, green,		Section waste cloth (set with 10 pcs.)	30000015
yellow, pink) 50 pcs. / box	on demand	Cork plates (Ø 20 mm; 100 pcs.)	30001001
			00001001

Highlights

- Slee StarFrost[®] slides in different styles and colors
- Slee StarFrost[®] coverslips in 3 different sizes, made for automatic coverslipping

Service

We are committed to provide world-class support to our global customers at all times. We strive to advise you professionally before purchase and to support you during installation and initial setup. In addition, it goes without saying that we will always be available as a reliable partner during the longtime use of our products.

You can contact us directly with any kind of questions. In order to process your inquiries in time, please always include the following information:

- User name
- Address
- Phone number
- E-mail
- Type of device
- Serial number of device
- Date of purchase
- Detailed case description

Service Hotline: +49 (0) 6136 76997-0

Service E-mail:

service@slee.de

Trainings

Service and application training

Well-trained staff is crucial for the implementation of regular service and maintenance of high quality.


We offer regular service and application training for our worldwide distribution partners.

Visit www.slee.de to access the training schedule and to download the registration form.

Training requests

Tel.:	+49 (0) 6136 76997-0

E-mail: mail@slee.de





SLEE medical GmbH • Am Neuberg 14 55268 Nieder-Olm • Germany www.slee.de

T: +49 (0) 6136 76997-0 M: mail@slee.de









www.slee.de

JTube

kedIn

Instagram

Productcatalog_SLEE_2021-11-010.00_EN